Scrutiny & Overview Committee Agenda



To: Councillor Sean Fitzsimons (Chair),

Councillor Jan Buttinger (Vice-Chairman), Councillor Carole Bonner (Deputy Chair),

Councillors: Kathy Bee, Joy Prince and James Thompson

Reserve members:

Councillors Sherwan Chowdhury, Mario Creatura, Bernadette Khan, Shafi Khan,

Sue Winborn and Callton Young

A meeting of the SCRUTINY & OVERVIEW COMMITTEE which you are hereby summoned to attend, will be held on Tuesday 7th March 2017 at 6:30pm in the Council Chamber, the Town Hall, Katharine Street, Croydon CR0 1NX

JACQUELINE HARRIS-BAKER
Acting Council Solicitor and Acting
Monitoring Officer
London Borough of Croydon
Bernard Weatherill House
8 Mint Walk, Croydon CR0 1EA

James Haywood Members' Services Manager 020 8726 6000 ext 63319 james.haywood@croydon.gov.uk www.croydon.gov.uk/agenda 1 March 2017

PLEASE NOTE: This meeting will be recorded for live or subsequent broadcast on the Council's website at http://www.croydon.public-i.tv/core/portal/home

PRE MEETING FOR COMMITTEE MEMBERS ONLY Room F5 at 6.00pm Committee Members are expected to attend.

If on the day you are delayed or unable to attend please contact 0208 726 6000 x62683 or the Town Hall Reception - Direct line 0208 760 5525



AGENDA - PART A

1. Apologies for absence

2. Minutes of the last meeting (Page 1)

To approve the minutes of the meeting held on Tuesday 10 January 2017

3. Disclosure of Interest

In accordance with the Council's Code of Conduct and the statutory provisions of the Localism Act, Members and co-opted Members of the Council are reminded that it is a requirement to register disclosable pecuniary interests (DPIs) and gifts and hospitality in excess of £50. In addition, Members and co-opted Members are reminded that unless their disclosable pecuniary interest is registered on the register of interests or is the subject of a pending notification to the Monitoring Officer, they are required to disclose those disclosable pecuniary interests at the meeting. This should be done by completing the Disclosure of Interest form and handing it to the Business Manager at the start of the meeting. The Chairman will then invite Members to make their disclosure orally at the commencement of Agenda item 3. Completed disclosure forms will be provided to the Monitoring Officer for inclusion on the Register of Members' Interests.

4. Urgent Business (if any)

To receive notice from the Chair of any business not on the Agenda which should, in the opinion of the Chair, by reason of special circumstances, be considered as a matter of urgency.

5. Exempt Items

To confirm the allocation of business between Part A and Part B of the Agenda.

- 6. Question Time: Cabinet Member for Communities, Safety and Justice (Page 9)
- 7. Safer Croydon Community Safety Strategy 2017-2020 (Page 11)
- 8. Scrutiny Work Programme (Page 51)
- 9. [The following motion is to be moved and seconded as the "camera resolution" where it is proposed to move into part B of a meeting]

That, under Section 100A(4) of the Local Government Act, 1972, the press

and public be excluded from the meeting for the following item of business on the grounds that it involves the likely disclosure of exempt information falling within those paragraphs indicated in Part 1 of Schedule 12A of the Local Government Act 1972, as amended.

AGENDA - PART B

None



SCRUTINY AND OVERVIEW COMMITTEE

Minutes of the meeting held on Tuesday 10 January 2017 at 6:30pm in the Council Chamber, the Town Hall, Croydon.

This meeting was filmed for broadcast on the council's internet site at: http://www.croydon.public-i.tv/core/portal/home

MINUTES - PART A

Present Councillor Sean Fitzsimons

Councillors Jan Buttinger (Vice Chairman), Carole Bonner (Deputy Chair), Kathy Bee and Joy Prince

Also in attendance for Agenda Item 7 was Cllr Helen Pollard, member for Fairfield Ward.

A01/17 APOLOGIES (Agenda Item 1)

Apologies were given by

A02/17 MINUTES (Agenda Item 2)

RESOLVED: The minutes of the meetings held on Tuesday 13 December 2016 were agreed and signed by the Chair.

Members commented on the following excerpt from the minutes:

The Cabinet Member stressed that the council was seeking to avoid compulsory redundancies wherever possible. This was to be achieved by deleting vacant posts and making major reductions in the use of agency staff, as was done in the restructure of the Contact Centre. This had involved a reduction of 100 full-time posts without bringing about a single compulsory redundancy. The Cabinet Member undertook to provide staffing numbers over the last three years to members of the committee after the meeting.

Not having received this information, members asked that these should be forwarded to them as soon as possible.

A03/17 DECLARATIONS OF INTEREST (Agenda Item 3)

None.

A04/17 URGENT BUSINESS (Agenda Item 4)

None.

A05/17 EXEMPT ITEMS (Agenda Item 5)

There were none.

A06/17 QUESTION TIME: THE CABINET MEMBER FOR ECONOMY AND JOBS (Agenda Item 6)

Councillor Mark Watson, Cabinet Member for Economy and Jobs, gave a presentation on Croydon's economy and on recent and current initiatives relating to his portfolio.

Cllr Watson gave an overview of Croydon's current assets. He highlighted the following:

- Croydon offers some of the capital's most affordable housing
- 8,359 new homes are set to be built in the borough's opportunity area by 2013
- Croydon has capacity for up to 2.8 million square feet of Grade A office space
- The cost of office space in the borough, 15 minutes from central London, is 1/5 that of comparable office space in the West End
- 84% of Croydon's schools rated either outstanding or good
- The borough is set to benefit from a £320m school investment programme
- Croydon has UK's fastest growing economy as well as London's fastest growing tech cluster, with 1630 tech businesses and 3705 tech employees
- The survival rate of businesses in the borough between 2009 and 2016 was 86.6%

Cllr Watson ran through some of the regeneration work in the borough's district centre, including the following:

- The major redevelopment project in Purley
- Significant investment in Coulsdon through the delivery of Cane Hill, Lion Green Road car park and a town centre master plan
- Addressing the dilapidation in some parts of South Norwood through investment in some key retail and residential units
- Communities and places in Norbury and Thornton Heath enhanced through heritage and conservation-led regeneration

Cllr Watson highlighted the opportunities for development presented by Croydon's Growth Zone. This will aim to deliver 23594 new jobs including

5097 posts during the growth phase, and run until 2038, with several phases of infrastructure development.

Cllr Watson also reminded members of other recently completed initiatives, including the Box Park bar complex, improvements to the night-time economy such as the roof-top cinema and pop-up events at St George's Walk, and Croydon's Pride Fest. Also supporting the borough's economic development are the Good Employer Scheme aiming to bring economic benefits to all people working in the borough, local business networks such as Business Improvement Districts and the implementation of business Rate Relief to retain businesses and jobs in the borough.

Members requested more information on the 9.3% annual Growth Value Added benefits mentioned in the Cabinet Member's presentation, which he undertook to provide.

Asked which were the initiatives which were most likely to bring about significant improvements for Croydon's economy, the Cabinet Member highlighted the following:

- The major initiatives in the town centre
- The borough's Good Employer Charter
- The improvements to District Centres

Cllr Watson stated that the national retail trend away from district centres towards out-of-town shopping malls was being reversed to some extent and that the work of Business Improvement Districts such as the one in Purley were restoring vitality to high streets. This could be improved further with a pro-active approach bringing together all key stakeholders. He added that the council needed to work with local landlords to ensure that they were motivated to let their shopping units, improve footfall and thus create a virtuous circle of prosperity. He also felt that all necessary steps should be taken to encourage the public to shop locally. In particular, he highlighted the good range of food shops in Addiscombe and environmental improvements to improve the attractiveness of district centres, e.g. steps to the multi-storey car park in Purley.

Cllr Watson expressed concerns regarding the impact of the rail strike on the borough's future economic prospects, as businesses assess the reliability of transport services and their impact on staff and productivity in the long term.

Committee members concurred with these concerns and asked what pressure the Cabinet Member might exert on rail companies to resolve the current issues as well as improve the appearance of East Croydon station. Cllr Watson replied that there were plans to increase capacity at this railway station.

Asked what measures were being taken to improve the prospects of school leavers in the borough, the Cabinet Member highlighted the work

being carried out by the council to encourage local businesses to offer work experience to pupils in the borough. However, he acknowledge the difficulties being experienced in linking up businesses with schools and overcoming administrative hurdles to secure placements.

Members discussed measures being taken to enable the digitally disadvantaged to develop their I.T. skills. They were advised that there had been a significant increase in the acquisition and use of such skills in the borough, leading to major improvements in quality of life. Members were advised that a good approach to encouraging the take-up of such skills was to give people good reasons to go online.

Members pointed to a recommendation in the 2011 review of disturbances in Croydon, which called for a coordinated approach to economic development in West Croydon, which had suffered some of the worst damage during the disturbances. They asked for an update on the economic development of the area. The Cabinet Member replied that £10m had been allocated to the redevelopment of the area, and to community-led projects to identify and implement improvements to the area. He also highlighted the new mushroom growing business in the Reeves Corner area, where arson had burnt local shops to the ground. Members felt that more efforts should be made to revitalise that area of Old Croydon. They expressed concerns that the area might not be developed for years and might become a blight on that part of the borough. The Cabinet Member stated that there were plans in place to invite developers to the site and encourage them to put forward ideas for redeveloping the site.

As the next local council elections loom on the horizon, the Cabinet Member was asked what evidence he could show the electorate to demonstrate that the economy had genuinely improved since the last elections in 2014. Cllr Watson highlighted improved support to local businesses, better pay and the importance of attracting "the right jobs".

Cllr Watson was thanked for his presentation and answers to Members' questions.

A07/17 DEVELOPMENT OF SURREY STREET (Agenda Item 7)

Cllr Watson gave a brief presentation regarding the proposed development on Surrey Street, where a daily market is held. Members were advised that the sum of £500,000 was due to be spent from the capital programme on improvements to the street, as well as the same amount in match funding from Section 106 contributions. Plans include a level carriageway for all stalls to improve access, improved signage from major railway stations and improved lighting including "architectural lighting". The area is already benefiting from pieces of public art and free wifi.

Members were advised that officers were currently working on relevant

planning applications. They asked whether any planning constraints were anticipated and were told that there might be some in respect of lighting, which were under discussion at the moment.

Cllr Watson explained that consultation had taken place with stallholders and businesses on the possibility of holding regular Sunday markets, and that he wished the street to be used in the evenings as well as during the day. Members were advised that local businesses were keen on having a Sunday market even in winter and that about ten stalls were regularly selling their wares on those days.

Cllr Watson explained that the market would primarily sell food, but that more variety would be encouraged. Members were advised that jewellery was also on sale at Sunday markets. He stated that the cost of hiring a stall on Sundays was only £15, which constituted a golden opportunity for businesses to experiment. Cllr Watson also suggested that food could be sold in Surrey Street in the evening, to increase footfall in the area after office hours.

Members were advised that there had been delays to implementation due to logistics and issues relating to emergency services. Public realm works were due to start in end February, to be followed by lighting and art installations.

Some concerns were expressed regarding the risk that modernising the area might destroy its character. It was pointed out that Surrey Street had the oldest market in the capital. Cllr Watson reassured the committee that designs would respect the character of the area.

A user of the Surrey Street market was invited to contribute to discussions. He stated that it was appropriate to work with stallholders to improve the area, and also encouraged the council to consult the London Street Trading Benchmarking group for their ideas on proposed designs. The speaker also expressed his concerns regarding the very limited involvement of local residents in consultation. They were worried about the impact of increased market hours on lorry access for deliveries and about the likelihood of increased noise levels.

The speaker stated that the designs for signs seemed too high, limiting visibility, and expressed disappointment at officers' opposition to their suggestions on attractive lighting designs. Cllr Watson agreed that the design for multi-coloured lamps across the street were an eye-catching idea, but explained that the first priority was to carry out works to deal with electrics, road surfacing, etc.

Members expressed their surprise at the fact that Surrey Street had not had any more regeneration, and sought assurances that the £1m allocated to the refurbishment of the street would lead to significant improvements to its appearance. In particular, they pointed out that improvements should make up for the fact that the street could be quite

dark during the winter season. They asked for estimates of completion dates, which Councillor Watson undertook to provide after the meeting, and expressed the hope that the refurbishment of Surrey Street could be genuinely "future-proofed". They added that Croydon BID could be encouraged to contribute towards some elements of the refurbishment.

The needs of local residents were discussed. It was observed that their numbers had grown significantly with the building of new flats near the market. It was emphasised that the Council needed to have explicit and clearly publicised rules regarding noise tolerance levels. In addition, it was vital to enforce the installation of good sound insulation for new build properties.

Concluded

- 1) Surrey Street Market serves the whole of Croydon and welcomes the scale of investment in Surrey Street as the area had been neglected for far too long.
- 2) The committee agrees that Council should listen to the views of all stakeholders including traders, customers, local businesses and residents, and should review its approach to future consultations. With the agreed underlying policy objective of ensuring there is a thriving street market.
- 3) The Council should not loose sight of its original ideas for the market which was to improve the look of the market though an upgrade of the stalls.
- 4) Agreed that the refurbishment of Surrey Street can contribute to the growth of the evening and night-time economy but the council should have regard to the impact this may have on local residents.
- 5) That the council should not be so prescriptive over the make-up of the Sunday Market if there is a demand from stall holders to trade on a Sunday, as older markets do need to adapt to modern shopping patterns and many people now shop for the groceries on a Sunday.

Members agreed two recommendations, set out below. They agreed to review the progress of this refurbishment initiative in future months.

RESOLVED THAT:

- 1. The Council should make explicit that one of its key objectives is to ensure a thriving street market in Surrey Street.
- 2. The physical refurbishment of the Surrey Street area needs to be future-proofed not just for the changing needs of the market, but also for the evening/night-time economy and for one-off events. This includes the installation of street lights and power supplies

- that an accommodate these demands, and avoid the need for temporary supplies.
- 3. The Council further shows its commitment to having a thriving street market in Surrey Street by installing arches to the entrances of the market and to maximise potential benefits from the refurbishment by funding the upgrade of the market stalls.
- 4. The Council review its stakeholder management of market and surrounding area to give all a voice.
- 5. Review the trading arrangements of Sunday Market and the restrictions on who can trade.
- 6. When the Council reviews its licensing strategy that its key objective of a thriving Surrey Street is taken into account.

SCRUTINY WORK PROGRAMME (Agenda Item 8)

Members discussed the work programme for the rest of the municipal year.

The Committee **RESOLVED** to:

- To agree the scrutiny work programme overview (as set out in Appendix 1 of the report)
- To agree the work programme for the Scrutiny and Overview Committee 2016-17, as set out in Appendix 2 of the report
- to ask Democratic Services officers to explore the possibility of including an agenda item on the Westfield Hammerson development in the 2017/2018 work programme.

The meeting ended at 9:08 pm.

A08 /17

This page is intentionally blank



Councillor Hamida Ali Cabinet Member for Communities, Safety & Justice (CSJ) Deputy, Councillor David Wood

Responsibilities

- Community Empowerment
- Community Relations (incl. Faith and interfaith relations)
- Community Safety
- Croydon Congress
- Community Ward Budgets
- Credit Union
- Customer Call Centre
- Domestic & Sexual Violence CYPL & FHSC*
- Equalities
- Opportunity and Fairness Commission
- Evening Economy (E&J*), Regulatory Services
 & Licencing
- Single Enforcement & Street based presence – CGC*
- Voluntary and community Sector Funding
- Welfare & Benefits Service
- Youth Offending Service CYLP*

Policy Developments

- Counter-Extremism and Safeguarding Bill includes a new civil order regime to restrict extremism
- Policing and Criminal Justice Bill includes provisions for emergency services collaboration, bringing fire and rescue services under the Mayor of London's control
- Mayor of London to work with Boroughs on neighbourhood policing, a London-wide gangs strategy and ensure the Met puts community relations first

Projects and Programmes

Local Strategic Partnership (LSP)

- Community Strategy development and implementation to provide the strategic direction for the work of all LSP partners to progress towards achievement of Croydon's 2040 vision
- Bi-annual Croydon Congress, next meeting to focus on social isolation and loneliness (June 2016)

Stronger Communities Partnership Board

• Develop and deliver Stronger Communities Plan 2016-19

Community funding and support

- Community Fund commissioning to strengthen community and voluntary sector relations
- Croydon Community Grants launch and delivery of programme
- Community Ward Budgets review the pilot, relaunch and delivery of 2016/17 programme
- Review of community use of council assets
- · Asset of Community Value policy

Safer Croydon Partnership Board

 Producing the 2017-20 Community Safety Strategy, with data from partner agencies used to produce a Strategic Crime Assessment and a public consultation on the strategic priorities

Safety

- Measures to tackle gang violence and violent crime
- Implementation of the Child Sexual Exploitation Strategy and Action Plan
- implementation of the Domestic Abuse and Sexual Violence Strategy
- "Eyes and Ears" harnesses community action to help deal with environmental crime and anti-social behaviour in partnership with Council multi-skilled street based enforcement operatives

Opportunity and Fairness Commission's (OFC)

• Embed its recommendations in the Council's strategies and plans

Equalities

- Achieve the equality objectives for 2016-20
- Annual report on progress in embedding equality and inclusion in the Council
- Equality Framework for Local Government seeking to obtain an excellent ranking

This page is intentionally blank

For general release

REPORT TO:	SCRUTINY & OVERVIEW COMMITTEE 7 June 2017
	7 Julie 2017
AGENDA ITEM:	7
SUBJECT:	Developing the 2017-2020 Safer Croydon Community Safety Strategy
LEAD OFFICER:	Andy Opie
CABINET MEMBER:	Councillor Hamida Ali Cabinet Member for Communities, Safety and Justice
PERSON LEADING AT SCRUTINY COMMITTEE MEETING:	Andy Opie Director of Safety

ORIGIN OF ITEM:	This item is contained in the Committee's work programme
BRIEF FOR THE COMMITTEE:	This item is brought to the Committee for predecision scrutiny as part of the work programme for the municipal year.

1. EXECUTIVE SUMMARY

This report sets out the process and the current position regarding the development of Croydon's 2017-2020 Safer Croydon Community Safety Strategy.

2. Developing the 2017-2020 Safer Croydon Community Safety Strategy

- 2.1 The Safer Croydon Partnership Board is responsible for developing and implementing Croydon's Community Safety Strategy as stipulated in the Crime and Disorder Act 1998.
- 2.2 The strategy has been informed by the 2016 Strategic Assessment, which presents the summary findings of an intelligence analysis of data provided by the police, the council and partner agencies to provide an overview of crime and anti-social behaviour borough wide.
- 2.3 The Safer Croydon Board has to approve the final draft of the 2017-20 Safer Croydon Community Safety Strategy prior to the document going through the council's decision making process. The timetable is set out below:

Safer Croydon Board Meeting Draft Strategy, Equalities Impact Assessment and Draft Cabinet report for final comments	14 Mar 2017
Draft Cabinet report deadline	29 Mar 2017
Informal Cabinet Meeting report deadline	10 Apr 2017
Informal Cabinet Meeting	18 Apr 2017
Cabinet Meeting	02 May 2017
Council Meeting	29 June 2017

2.4 The Safer Croydon team is currently engaging with partner agencies, for input on both the strategic priorities and the key actions the Safer Croydon Partnership will achieve over the next three years. A draft of the strategy has been circulated to partners asking for their contributions, which is attached as appendix A. We are therefore asking the Scrutiny and Overview committee to contribute towards the strategic priorities for the strategy rather than on the specific actions as these have not been worked up as yet. We are aiming to have a final draft ready by **Friday 24**th **March 2017** before the report goes through the council decision making process.

3. Strategic Assessment 2016

- 3.1 The Strategic Assessment interprets and presents the summary findings of an intelligence analysis of data provided by the police, the council and partner agencies. The product identifies current and possible future issues from sound evidence and robust analysis. Its purpose is to help inform the SCP's work programme for the coming year and beyond.
- 3.2 The partnership takes a problem solving approach by analysing data from a combined victim, offender and location perspective. By addressing or removing one of the three components the chances of a crime occurring are reduced or removed altogether. Using this approach helps the SCP to:
 - Target and work with offenders and potential offenders to stop and divert them from committing crime
 - Provide support, advice and protection to victims, repeat victims and potential victims of crime
 - Identify problem locations and reduce the opportunities for crime to occur.
- 3.3 The key findings from the Strategic Assessment 2016 are set out below:

Total Notifiable Offences

- Overall the volume of Total Notified Offences (TNO) in Croydon, has been going down, reaching a low of 28265 TNO offences in 2014 from a base line of 34194 TNO offences in 2005
- 2015 saw a small rise overall in the volume of TNO's to 28739 offences however this was still a 16% reduction against the baseline year of 2005

- 2016 again saw a rise overall in the volume of TNO's to 30034 offences however this was still a 12% reduction against the baseline year of 2005
- The direction of travel demonstrates a clear downward trend with a current average of 2,421 TNO's per month and rate of 6.38 crimes per 1,000 population.

Violence

- Violent crime, violence with injury, common assault, and domestic violence have all seen an increase, only assault with injury (non Domestic Violence) has seen a reduction.
- Domestic abuse continues to see an upward trend across London. In the rolling year to September 2016 there were 3,829 domestic abuse offences. Compared to the other 32 boroughs in London Croydon is ranked 6th highest for domestic abuse, with 21 incidents per 1,000 population in the rolling year to September 2016
- Serious youth violence has seen a relatively low reduction.

Other offences

- Racist and religious crime has seen an increase.
- Gun crime has seen a reduction and knife crime has seen a marked reduction, although in recent months we have seen these rise
- Residential burglary, and personal robbery have seen a marked reduction.
- Theft of a motor vehicle and theft from a motor vehicle have both seen a reduction.
- Offenders most likely to commit offences of violence are aged 15 to 29
- Offenders aged 15 to 19 are most likely to commit knife crime offences
- Fly tipping has also increased and is a concern for the public; however this may be a consequence of our successful 'Don't Mess With Croydon Campaign resulting in more people being aware of the problem
- The current trend shows that anti-social behaviour has dropped by 19.58% when compared with the previous financial year.

Victims

• There were 10,698 victims of crime in Croydon. Of those victims, there were slightly more females than males, and slightly more white female victims than white male victims.

- The peak age range for victims are aged 20 to 24, the most vulnerable age group are aged 15 to 34.
- Repeat victimisation is also a key issue; around one in 10 crimes is committed against people who have been victims of crime in the previous year. Other crimes, such as domestic abuse, have much higher levels of repeat victimisation.

Offenders

- There were 2783 offenders of those there were more male offenders than female, of the male offenders the highest number were black males closely follow by white males.
- The offenders most likely to commit offences of violence are aged 15 to 29. Offenders aged 15 to 19 are most likely to commit knife crime offences.

Locations

• Croydon town centre is the key crime hot spot together with the northern wards, primarily due to their large population and transport links.

Time and day

 Across the week the peak time for all offences is from 3pm to 7pm and 8pm to 1am, and the peak days for crime are Sunday and Saturday.

Public perceptions

As well as analysing data provided by partner agencies, the development of the Strategy also takes into consideration the views of local communities. The SCP ran an on-line survey which started 19 September and ended 20th November 2016 (sample size of 567 respondents).

The previous survey (2013) had 581 respondents, the top 5 crimes of most concern at that time were:

- violent crime
- anti-social behaviour
- youth crime
- robbery
- burglary.

In this survey the top 5 crimes of most concern are:

- anti-social behaviour
- burglary
- fly-tipping,
- people dealing or using drugs
- violent crime.

In the previous survey the top 5 comments identified the following issues as a concern:

- more police patrols
- praise for the police, council and SCP
- fear of crime
- lack of police resources
- fly tipping.

In this survey the top 5 comments identified the following issues as a concern:

- more visible policing in the borough, especially in the Town Centre at night
- more CCTV coverage for the borough
- tougher sanctions on fly tipping, littering and spitting
- more wardens patrolling housing estates
- tackling ASB in local neighbourhoods.

The SCP notes that although crime and anti-social behaviour are reducing, the fear of crime remains a concern for residents.

3.4 Road Safety

Safety and security on the transport network is a current priority for the Safer Croydon Partnership. This issue was not flagged as a particular priority by the public when asked as part of the Safer Croydon survey but this remains a strategic priority for the borough. Enforcement of road safety is the responsibility of the police but there are a number of partnership interventions. These include Operation Safeway, which is a high profile tactic of engaging with drivers at the most vulnerable junctions, providing education and enforcement where appropriate. The Council and Police Safer Transport Team also work in partnership to utilise the various speed detection devices at key locations around the Borough. In addition Transport for London and the Metropolitan Police Service (MPS) work together to run Community Roadwatch - a road safety initiative which aims to reduce speeding in residential areas. If local residents want to take part they can contact their local MPS Safer Transport team, which can be located through the Met Police website or on the following link MPS Safer Transport Team.

4. Financial implications

- 4.1 The main resource for delivering the strategy will be the partners themselves. This will include statutory organisations as well as the voluntary, community and business sectors. All public sector services continue to face significant challenges in meeting budget cuts. The strategy takes into account these challenges and details a number of new ways of working in partnership to ensure that we provide both efficient and effective services.
- 4.2 The Safer Croydon Partnership was previously responsible for the management of a number of ring fenced grants although these have now

ceased entirely and replaced with the London Crime Prevention Fund (LCPF) administered by the Mayor's Office for Police and Crime (MOPAC). The overall funds available for 2017/18 are yet to be confirmed but The Deputy Mayor formally wrote to Leaders and Chief Executives on 11 November outlining the formal decision that had been taken on the future of the London Crime Prevention Fund, as follows:

- a. 'The continuation at the same level of the LCPF budget for four years from 2017/18 to 2020/21 with no decreases to current borough funding allocations in the first year of the fund.
- b. In year 1 direct funding allocated to borough remains the same or increases.
- c. An uplift has been provided in the first year of the fund to those boroughs which were previously allocated less than their share of the LCPF budget according to an assessment of current levels of need and demand. This is in order to support a gradual transition to the redistribution of the direct borough funding according to need and demand. For the following three years of the fund (2018/19 2020/21), the direct borough funding budget will be distributed according to a calculation of local levels of need and demand.
- d. The LCPF budget is apportioned between direct borough funding (70%) and funding for co-commissioned services (30%) starting in year 2 of the fund, from 2018/19 to 2020/21. Boroughs will be core partners in the development of the criteria of the new co-commissioning funding pot and will be significant beneficiaries of the fund.

Direct funding to boroughs is committed for 2 years to allow for flexibility in terms of spend over a 24 month period. Croydon's allocation is set out below;-

2016/17 Allocation	2017/18 Allocation	2018/19 Allocation	Compared to 2016/17	17/18 and 18/19 combined
£601,250	833,527	583,469	-177,810	1,416,996

- 4.3 All London Boroughs were requested to submit a summary of their spending proposals prior to releasing the funding. We anticipate confirmation in early March 2017. The current proposals for funding awaiting MOPAC sign off are as for projects to tackle the following issues:
 - Gangs County lines, key work and intelligence
 - Knife crime prevention
 - Young offenders early interventions, education and training and mentoring
 - Safer London Foundation CSE
 - Victim Support with a focus on young victims
 - Anti Social Behaviour
 - Hate Crime
 - Domestic Abuse and Sexual Violence
 - Integrated Offender Management
- 4.4 From April 2019 MOPAC are proposing a 30% top slice fund of LCPF

allocations across London, which will then be used for regional commissioning projects. For Croydon this is a reduction of c£250k. The process of agreeing the priorities for the regional projects is yet to be confirmed in any detail but this does represent a risk to the delivery of the local projects currently being commissioned. It is also worth noting that this also represents an opportunity for new projects being available in Croydon. The key issue for the partnership is to ensure that is engaging with the process and that any future regional projects take into account local needs.

5. Mayors Office for Policing and Crime

- At the time of writing this report MOPAC are currently consulting on a new Policing and Crime Plan for London. Whilst not yet published, the Deputy Mayor has indicated that the plan is likely to focus on the following key themes:
 - neighbourhood and local policing.
 - keeping children and young people safe.
 - · tackling violence against women and girls.
 - tackling violent extremism, extremism, hatred and intolerance.
 - ensuring an effective Criminal Justice System (which may extend to seeking devolution and reform in relation to youth justice and community rehabilitation).

Underpinning themes are expected to include:

- vulnerability
- meeting the needs of victims
- social integration and tackling inequalities, with an aspiration that 'the
 place that you live in, the communities you belong to and the individual
 that you are should not disproportionately impact your exposure to
 crime'
- 5.2 There are a number of proposed commitments within the draft plan including:
 - 2 dedicated PCs plus 1 PCSO per ward
 - Consideration of merging Borough Command Units. The current proposal is for Croydon to merge with Sutton and Bromley
 - Focus on protecting vulnerable children and adults, in collaboration with statutory and voluntary sector partners.
 - Invest in new technology and ways of working to keep police officers out on the front line and help them do their jobs more effectively.
 - Encourage more female and BAME Londoners to join the MPS and build lasting, successful careers for all MPS officers and staff.
 - Support the work of the Night Czar to deliver a safe and enjoyable night time economy.
 - Work together with the MPS, TfL, British Transport Police (BTP), City
 of London Police and other enforcement partners to keep our transport
 network and roads safe.

- Work with businesses to help protect them from crime, making our city a safer place to work and do business.
- 5.3 From March 2017, MOPAC are proposing to adopt a new method for prioritising and scrutinising local (Croydon's) policing priorities. High harm crimes and protecting vulnerable people will be included in local priorities in every borough to ensure that the police and local partners are focused properly on these most serious and harmful offences against vulnerable people. This includes a focus on child sexual exploitation, violence against women and girls, gangs, knife crime and gun crime
- 5.4 The issues of greatest concern in one borough may be very different to those of another. Therefore, antisocial behaviour and volume crime priorities will be selected by each borough on the basis of their local assessments, crime statistics and local residents' views to result in a manageable level of priorities.
- 5.5 MOPAC have been providing support to Croydon and have made additional data on crime and antisocial behaviour available. The likely local priorities will be non-domestic violence with injury and burglary although these are still to be ratified with MOPAC at the time of writing this report.
- 5.6 In addition, MOPAC will use data from quarterly surveys to monitor Londoners' levels of confidence and satisfaction in the job the police are doing MOPAC will publish new crime data when the Police and Crime Plan is finalised in March 2017.

6 Localities

- 6.1 There is a correlation between areas of high deprivation and crime rates in Croydon; more crime is committed in the north of the borough, largely due to a higher population density, and more pockets of deprivation. Vulnerability is becoming increasingly concentrated within certain places and amongst certain individuals. According to MOPAC's Vulnerable Localities Profile, the top 10 per cent of wards (63) are disproportionately impacted compared to other parts of London. On average, over 3 times more victims of burglary, robbery, sexual offences live in these top 10 per cent compared to the least vulnerable. It is therefore important that interventions are targeted to the most vulnerable locations.
- One priority location moving forward will be the town centre and West Croydon area. Since the summer of 2016 the town centre and West Croydon has experienced anti social behavior, which requires long term strategies to tackle. Particular issues worth highlighting are street drinking in the Queens Gardens and high volumes of school children congregating on North End with some significant disorder on a couple of occasions and a serious stabbing in early February 2017. Partnership strategies will be a priority in the forthcoming strategy, including exploring the use of Public Space Protection Orders

7 Summary

- 7.1 As we set out our three-year plan, we also need to consider external factors such as on-going financial pressures, the impact of Brexit, the threat of terrorism, and how crime is changing. For example, burglary offences are reducing but on-line fraud has nearly doubled during the past few years. The National Fraud Intelligence Bureau (NFIB), recorded 119,426 incidents in 2011/12 but this rose to 230,406 in 2014/15 and 85% of all identity fraud now occurs online.
- 7.2 Taking into account these factors, and the findings from the 2016 Strategic Crime Assessment, public consultation as well as the views from stakeholders, during the next 3 years our draft strategic priorities are:-
 - Reduce the overall crime rate in Croydon; focus on violent crime and domestic violence
 - Improve the safety of children and young people
 - · Improve public confidence and community engagement.
 - Tackle anti-social behaviour and environmental crime
 - Improve support and reduce vulnerability for all victims of crime.
- 7.3 The strategy supports the 2017-2021 London Police and Crime Plan and builds on a solid foundation of successful partnership working on crime and anti-social behaviour in Croydon. Much of what we set out in our previous strategy has been achieved. However, we also recognise that there is still much more to do, but we are determined to work together to make Croydon a safer place to live, work and visit.

Appendices
Draft Community Safety Strategy

CONTACT OFFICER: Andy Opie, Director of Safety

BACKGROUND DOCUMENTS: None

This page is intentionally blank



Safer Croydon Community Safety Strategy 2017-2020

Initial draft v Feb 10 2017

Introduction	page x
Croydon Facts	page x
2011 – 2014 Key achievements	page x
Crime Overview	page x
Strategic Assessment - Key Findings	page x
Public Consultation Summary	page x
Delivery Framework	page x
Key Strategic Priorities	page x

- Reduce the overall crime rate in Croydon; focus on violent crime and domestic violence
- Improve the safety of children and young people
- Improve public confidence and community engagement
- Tackle anti-social behaviour and environmental crime
- Improve support and reduce vulnerability for all victims of crime.

Links with other strategies page x

Introduction

The Safer Croydon Partnership (SCP) acts as the statutory Community Safety Partnership for Croydon as stipulated by the Crime and Disorder Act 1998. The SCP is responsible for coordinating the development and implementation of Croydon's Community Safety Strategy. The partnership comprises police, council, fire, probation and health agencies, as well as businesses, community and voluntary sector organisations.

The Crime Survey for England and Wales published September 2016, estimated 6.7 million adults aged 16 and over, were a victim of at least 1 crime and that 4.6 million offences were reported in 2016, an annual rise of 7%. However, a large proportion of the rise is considered to be due to continued improvements, in crime-recording practices and processes.

Here in Croydon, we saw a small rise of 1.20% in the total number of recorded offences compared to 2014 and 2015, then in March 2016, we saw significant reductions in burglary, theft and robbery but an increase in violent crime. Looking at crime volumes and rates across all London boroughs for the financial year 2015/2016, Croydon ranks 6th by volume and 19th by rate per 1,000 population (1 being the highest).

There is a correlation between areas of high deprivation and crime rates in Croydon; more crime is committed in the north of the borough, largely due to a higher population density, and more pockets of deprivation. Vulnerability is becoming increasingly concentrated within certain places and amongst certain individuals. According to MOPAC's Vulnerable Localities Profile, the top 10 per cent 9 of wards (63) are disproportionately impacted compared to other parts of London. On average, over 3 times more victims of burglary, robbery, sexual offences live in these top 10 per cent compared to the least vulnerable. Repeat victimisation is also a key issue; around one in 10 crimes is committed against people who have been victims of crime in the previous year. Other crimes, such as domestic abuse, have much higher levels of repeat victimisation.

This is why the SCP will focus on local priorities and those crimes that harm our communities the most.

Croydon's reputation as a place is improving, but there is more work to do. The findings from the 2016 Fear of Crime Survey confirms most residents do feel safe, but 23% feel unsafe to some degree. The results of the 2016 Crime Quiz found all of the respondents thought levels of crime and anti-social behaviour in Croydon are much higher than they actually are (see page x)

We want to increase public confidence and reduce the fear of crime in Croydon. We believe the best way to do this, is to continuously improve the way all of our local partner agencies and services, work together, delivering solutions to local crime and anti-social behaviour problems; only then will communities feel safer. In this challenging financial climate, adopting this multi-agency problem solving approach delivers solutions and increases efficiencies; it also puts the victims of crime first.

As we set out our three-year plan, we also need to consider external factors such as on-going financial pressures, the impact of Brexit, the threat of terrorism, and how crime is changing. For example, burglary offences are reducing but on-line fraud has nearly doubled during the

past few years. The National Fraud Intelligence Bureau (NFIB), recorded 119,426 incidents in 2011/12 but this rose to 230,406 in 2014/15 and 85% of all identity fraud now occurs online.

Taking into account these factors, and the findings from the 2016 Strategic Crime Assessment, public consultation as well as the views from stakeholders, during the next 3 years our strategic priorities will be:-

- Reduce the overall crime rate in Croydon; focus on violent crime d domestic violence
- Improve the safety of children and young people
- · Improve public confidence and community engagement.
- Tackle anti-social behaviour and environmental crime

Improve support and reduce vulnerability for all victims of crime. The strategy supports the 2017-2021 London Police and Crime Plan and builds on a solid foundation of successful partnership working on crime and anti-social behaviour in Croydon. Much of what we set out in our previous strategy has been achieved (See page? for details). However, we also recognise that there is still much more to do, but we are determined to work together to make Croydon a safer place to live, work and visit.

Croydon facts

Croydon is London's southern-most borough and covers an area of 87 square kilometres. It is one of London's biggest local retail and commercial centres, with good rail, tram and road links, more than 120 parks and open spaces and some of London's most expensive housing.

We are just about to embark on a long term Growth Programme which is a partnership between Central Government, Croydon Council, the Greater London Authority and Transport for London. The aim is to finance and deliver an infrastructure programme, at a cost of £495m, which is essential to facilitate growth in central Croydon.

Croydon is a great place to live and work in and to visit, but we still have areas that are among the most disadvantaged in the country.

Croydon's population is changing rapidly. Over the next 25 years 75,000 more people will be living in the borough. It has one of the largest and fastest growing black and minority ethnic populations in South London (with 100 languages spoken), and the largest population of young people in London.

Croydon is a safe place for most residents; the number of offences fell by over 5,000 in 10 years and is near the London average, but fear of crime is still significant. There are concerns over youth crime, violent crime including domestic abuse and sexual violence, and hate crime. We need to build trust among local people that agencies will deal with the issues that matter most to all communities.

Young people committing crime and young people being the victim of crime are key issues for the SCP. The borough has the largest 10 to 17 year population of the London boroughs at 37,411. It is a relatively young and socio-economically diverse borough, ranked 19th out of 32 London boroughs in terms of overall deprivation however some wards are amongst the most deprived in England. Croydon is also very diverse ethnically and includes a significant number of refugees and asylum seekers with the percentage of the youth population with a black or minority ethnic heritage standing at 54%.

Key achievements 2014 – 2017

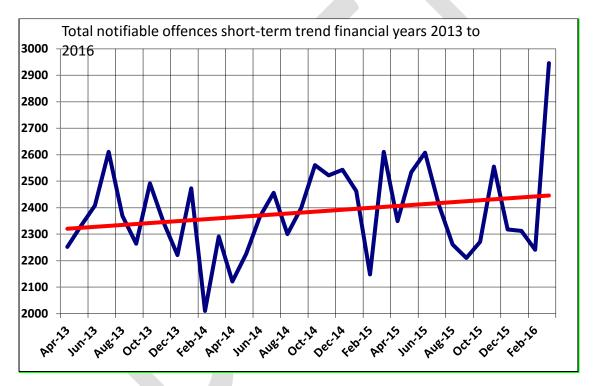
The 2014-2017 strategy set out four main objectives:

- Reduce the overall crime rate in Croydon; focus on violent crime
- Improve the safety of children and young people
- Tackle anti-social behaviour and environmental crime
- Improve public confidence and community engagement.

Reduce the overall crime rate in Croydon; focus on violent crime

Table 1 below shows the short-term trend of TNO's by financial year for the 3 year period from April 2013 to March 2016. The chart shows that the short-term trend is increasing.

Table 1 TNO 3 year crime trend April 2013 to March 2016 - to include 2017 figures when available



The current trend is up by 1.20% (346 offences) when compared to the previous financial year Croydon ranks 6th by volume and 19th by rate per 1,000 populations (1 being highest) when compared with all the other London Boroughs.

Financial year	Volume	Financial year	Volume	Variance	% change
Apr 14 - Mar 15	28715	Apr 15 - Mar 16	29061	+346	+1.20%
Apr 13 - Mar 14	28066	Apr 14 - Mar 15	28715	+649	+2.31%
Apr 12 - Mar 13	31070	Apr 13 - Mar 14	28066	-3004	-9.66%

Anything else to add here?

Violence with injury

The table below shows Croydon police have seen 484 more incidents (17.3% increase) in the number of Violence with Injury incidents since the introduction of the MOPAC 7 performance framework in 2011/12.

MOPAC 7 crime type	Baseline 2011/12	Position at 31 March 2016	Percentage change
MOPAC 7 total	17333	13577	-21.7%
Burglary	4492	3075	-31.5%
Criminal damage	4544	2943	-17.0%
Robbery	1834	930	-49.3%
Theft from MV	2871	1970	-31.4%
Theft from person	795	513	-35.5%
Theft of MV	995	860	-13.6%
Violence with injury	2802	3286	17.3%

(Source: Londongovuk 2016) update with 2016/17 figs when available?

This increase is not Croydon specific, as many boroughs reported an increase in violent crime for the same period. The increases may in part, be due the changes the Metropolitan Police made in their recording systems; all incidents are now being more accurately recorded than previously.

Anything else to add here?

Domestic Abuse and Sexual Violence (DASV)

A complete review of our response to domestic violence has been undertaken at both an operational and strategic level. There is a new governance structure and a multi-agency action plan in place to prevent and tackle domestic and sexual violence, links with the voluntary sector have been strengthened and the services available have been firmly embedded within the 'Think Family' model of intervention.

Anything else to add here?

Serious Youth Violence (SYV)

Key performance indicators:

Reduction in the number of young people enter the criminal justice system for the first time

On target. YOS has continued to have a relatively stable number of first time entrant's with a reduction from 221 to 208 young people. In the last 12 months the YOS and police have diverted 247 young people from prosecution with a 14% re-offending rate for this group.

Reductions in the numbers of young people re-offending

Good progress has been made with the re-offending rate which has, over the last 12 months, reduced from 47% to 43% but this remains a risk area in terms of performance as it is subject to unpredictable changes in performance.

Anything else to add here?

Improve the safety of children and young people

Here in Croydon, the Safer London Foundation deliver workshops and engage with young people at risk of sexual exploitation working alongside multi-agency partners to ensure victims receive timely and appropriate help.

Key performance indicators:

Improved identification and targeting of young people involved in gang activity and are provided opportunities and support to exit gangs

30 young people involved in gang activity have been provided opportunities and support to exit gangs as part of a holistic approach across partner agencies with a focus on identification, diversion and enforcement leading to improved life chances.

To reduce the number of victims of youth crime

The YOS contacted 498 victims in 2015/16, around 80% made contact to seek information, advice and support and engage in a restorative process.

Improved partnership working to protect young people at risk violence, sexual exploitation, gangs, bullying and domestic abuse

The Gangs Manager attends the MASE, MARAC, JAG and Missing Persons Panel to ensure intelligence and operational information is being shared appropriately with each of these multi-agency groups.

Active engagement is also in place, to ensure young people are contributing to solutions in regard to crime issues of concern to them.

Anything else to add here?

Tackle anti-social behaviour and environmental crime

The partnership has improved the information and intelligence sharing around repeat ASB incidents, in relation to victims and locations. This has resulted in an increase in enforcement activity and a reduction of nearly 20% in the number of ASB reports during 2015/16.

- Around 1,000 Fixed Penalty Notices (FPNs) issued each year for the last two years;
 January 2017 total is 772 FPNs
- Prosecuted over 130 people as part of the Don't Mess With Croydon campaign (launched 2014)
- Carried out over 2,000 Duty of Care visits on shops across the borough to ensure they are disposing of trade waste correctly
- Around 200 Croydon residents have volunteered to become Community Champions and have removed hundreds of tonnes of waste from problem areas over the last two years
- The council successfully applied for a three-year injunction to give police enforcement powers over the racing, known as the Croydon Cruise that took place on a weekly basis in Imperial Way. All persons were forbidden from participating in a Car Cruise within the area.

Anything else to add here?

Improve public confidence and community engagement

The new policing model has seen a total restructure of the way police operate at neighbourhood level, improving its response to local issues and the way that it engages with the community.

The borough is currently performing well in terms of treating everyone fairly; however improvements should be focussed toward raising awareness of the local policing team function, as well as methods of contacting the local policing team.

The SCP has continued to publicise its work and engage with the public to get their perceptions on crime and ASB in the borough. However, we continue to experience negative perceptions in relation to crime and ASB. The most recent surveys are summarised on page x?

Anything else to add here?

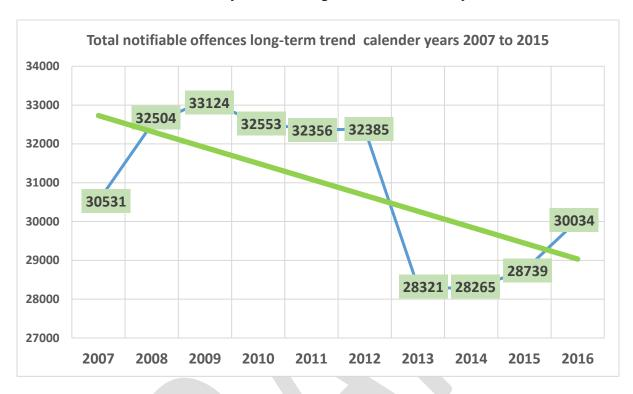
Other achievements

- SCP has continued to improve its multi-agency approach to the reduction of offending by tackling prolific and priority offenders and identified gang members, incorporating a risk based case management process. stats/figures?
- Burglary, robbery reductions stats/figures?

Anything else to add here?

Crime Overview

Table 2. Total Recorded Crime 11-year crime long term trend calendar year from 2007 to 2016



- Overall the volume of TNO crime in Croydon, has been going down, reaching a low of 28265 TNO offences in 2014 from a base line of 34194 TNO offences in 2005
- 2015 saw a small rise overall in the volume of TNO's to 28739 offences however this was still a 16% reduction against the baseline year of 2005
- 2016 again saw a rise overall in the volume of TNO's to 30034 offences however this was still a 12% reduction against the baseline year of 2005
- The direction of travel demonstrates a clear downward trend with a current average of 2,421 TNO's per month and rate of 6.38 crimes per 1,000 population.

The full Strategic Assessment can be downloaded from: insert link here

Police recorded crime summary

Table 3 below shows the volume variance and percentage change for the main crime types committed, when comparing the financial 2015/16 year with the previous strategic assessment produced in 2012/13 financial year.

There were 16,809 offences recorded in the financial year 2015/16; 744 offences less than in the financial year 2012/13 a 4% reduction.

Crime type	2012/13	2015/16	Vol. variance	% change
Assault with injury (non DV)	1084	996	-88	-8%
Violence with injury	2739	3389	+650	+24%
Serious youth violence	318	286	-32	-10%
Common assault	1556	2486	+930	+60%
Gun crime	115	67	-48	-42%
Knife crime	607	389	-218	-36%
Domestic violence	2432	3737	+1305	+54%
Racist and religious crime	314	515	+201	+64%
Residential burglary	2909	1687	-1231	-42%
Theft of motor vehide	921	694	-227	-25%
Theft from motor vehicle	2681	1996	-685	-26%
Personal robbery	1877	567	-1310	-70%
Total	17553	16809	-744	-4%

Table 3. Recorded Crime

- Of the violent crimes, violence with injury, common assault, and domestic violence have all seen an increase, only assault with injury (non DV) has seen a reduction
- Racist and religious crime has seen an increase
- Gun crime has seen a reduction and knife crime has seen a marked reduction
- Serious youth violence has seen a relatively low reduction
- Residential burglary, and personal robbery have seen a marked reduction
- Theft of a motor vehicle and theft from a motor vehicle have both seen a reduction.

Strategic Assessment 2016

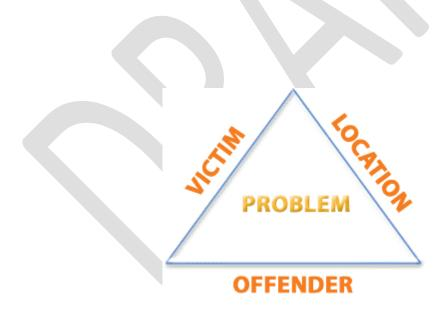
The Strategic Assessment interprets and presents the summary findings of an intelligence analysis of data provided by the police, the council and partner agencies. The product identifies current and possible future issues from sound evidence and robust analysis. Its purpose is to help inform the SCP's work programme for the coming year and beyond. A copy of the full Strategic Assessment is available at:- insert link here

The partnership takes a problem solving approach by analysing data from a combined victim, offender and location perspective.

The diagram below demonstrates problem solving crime prevention theory at its simplest. By addressing or removing one of the three components the chances of a crime occurring are reduced or removed altogether.

Using this approach helps the SCP to:

- Both target and work with offenders and potential offenders to stop and divert them from committing crime
- Provide support, advice and protection to victims, repeat victims and potential victims of crime
- Identify problem locations and reduce the opportunities for crime to occur.



From March 2017, MOPAC are proposing to adopt a new method for prioritising and scrutinising local policing priorities on the following basis:-

The issues of greatest concern in one borough may be very different to those of another. Therefore, antisocial behaviour and volume crime priorities will be selected by each borough on the basis of their local assessments, crime statistics and local residents' views to result in a manageable level of priorities.

High harm crimes and protecting vulnerable people – child sexual exploitation, violence against women and girls, knife crime and gun crime will be included in local priorities in every borough to ensure that the police and local partners are focused properly on these most serious and harmful offences against vulnerable people.

MOPAC will provide support to this process, making data on crime and antisocial behaviour in every borough publicly available, and holding the Commissioner to account for the MPS' engagement and performance in tackling local crime priorities. In addition, we will use data from our quarterly surveys to monitor Londoners' levels of confidence and satisfaction in the job the police are doing

MOPAC will publish new crime data when the Police and Crime Plan is finalised in March 2017.

Key Findings

Victims

- There were 10,698 victims of crime in Croydon. Of those victims, there were slightly more females than males, and slightly more white female victims than white male victims.
- The peak age range for victims are aged 20 to 24, the most vulnerable age group are aged 15 to 34.

Offenders

- There were 2783 offenders of those there were more male offenders than female, of the male offenders the highest number were black males closely follow by white males.
- The offenders most likely to commit offences of violence are aged 15 to 29. Offenders aged 15 to 19 are most likely to commit knife crime offences.

Locations

• Croydon town centre is the key crime hot spot together with the northern wards, primarily due to their large population and transport links.

Time and day

- Across the week the peak time for all offences is from 3pm to 7pm and 8pm to 1am, and the peak days for crime are Sunday and Saturday
- Domestic abuse continues to see an upward trend across London. In the rolling year
 to September 2016 there were 3,829 domestic abuse offences. Compared to the other
 32 boroughs in London Croydon is ranked 25th highest for domestic abuse, with 21
 incidents per 1,000 population in the rolling year to September 2016
- Fly tipping has also increased and is a concern for the public; however this may be a consequence of our successful 'Don't Mess With Croydon Campaign resulting in more people being aware of the problem
- Offenders most likely to commit offences of violence are aged 15 to 29

- Offenders aged 15 to 19 are most likely to commit knife crime offences
- There was a small rise of 1.20% in the volume of TNO's when comparing the financial years 14/15 to 15/16. However there is a 16% reduction against the baseline year of 2005. The direction of travel demonstrates a clear downward trend with a current average of 2,421 TNO's per month and rate of 6.38 crimes per 1,000 population
- There were 16809 offences recorded in the financial year 2015/16; 744 offences less than 2012/13
- In the financial year 2012/13 residential burglary was ranked first and violence with injury ranked second and theft from motor vehicles ranked third
- In the financial year 2015/16 domestic violence ranked first and violence with injury was again ranked second and common assault ranked third
- The current trend shows that anti-social behaviour has dropped by 19.58% when compared with the previous financial year.



Public consultation summary

The key findings from the on-line survey which started 19 September and ended 20th November 2016 (sample size of 567 respondents) are set out below.

- The previous survey (2013) had 581 respondents, the top 5 crimes of most concern at that time were: violent crime, anti-social behaviour, youth crime, robbery and burglary. In this survey the top 5 crimes of most concern are: anti-social behaviour, burglary, flytipping, people dealing or using drugs and violent crime.
- In the previous survey 386 respondents thought anti-social behaviour in Croydon town centre is a problem; this time 104 neither agreed or disagreed, 377 agreed anti-social behaviour in Croydon town centre is a problem and 46 did not answer the question.
- In the previous survey 359 respondents thought crime in Croydon town centre is a problem; this time 161 neither agreed or disagreed, 323 agreed crime in Croydon town centre is a problem, and 58 did not answer the question.
- In the previous survey 107 respondents thought Croydon town centre is a safe place for people; this time 165 agreed crime in Croydon town centre is a safe place for people to visit.
- In the previous survey 388 respondents thought the number of police patrols including Neighbourhood Enforcement Officers (NEO's) had increased or not changed in the last 12 months; this time 150 neither agreed or disagreed, 230 agreed the number of patrols had increased or not changed and 43 did not answer the question.
- Respondents living in Croydon, were asked if crime in their local area has increased or decreased in the last year. This question was not asked in the previous survey. 58 did not answer the question, 63 did not live in Croydon, 41 said it had decreased and 255 said it had increased, with 147 respondents saying it had stayed the same.
- In the previous survey respondents identified the following top 5 crimes in their local area as a problem: graffiti, abandoned vehicles, vehicle related nuisance, noise nuisance and nuisance behaviour. In this survey fly tipping, burglary, drugs (dealing and using) street drinking and theft were identified as the top 5 local crimes.
- In the previous survey the top 5 comments identified the following issues as a concern:
 - more police patrols
 - o praise for the police, council and SCP
 - o fear of crime
 - lack of police resources
 - o fly tipping.
- In this survey the top 5 comments identified the following issues as a concern:
 - o more visible policing in the borough, especially in the Town Centre at night
 - more CCTV coverage for the borough
 - o tougher sanctions on fly tipping, littering and spitting
 - more wardens patrolling housing estates
 - tackling ASB in local neighbourhoods.

The SCP note that although crime and anti-social behaviour are reducing, the fear of crime remains a concern for residents; the findings from the 2016 Crime Quiz below evidence the perception of crime is far greater than the reality.

2016 Croydon Crime Quiz findings

A total of 423 replies were received, not all of the respondents answered all of the questions.

Overall all of the respondents thought levels of crime and asb in Croydon are much higher than they actually are.

Questions 1, 2 and 3 asked respondents to think about the number of specific crimes e.g. burglary, robbery, vehicle theft, that take place on average each day in Croydon. The majority of respondents thought the figure was far higher than it actually is.

Question 4 asked respondents to think about their perception of ASB compared to last year, the majority thought it had reduced (which is correct) but 110 (around a quarter) thought it had increased.

Question 5 asked respondents to think about how many young people (10 to 17) came to the attention of the youth offending service during 2014/15. All of the 353 respondents overestimated the figure. This would indicate public perception of young people and their involvement in crime and ASB is extremely negative.

Question 6 the majority of the 334 respondents correctly guessed the number of fly tips reported to the council and cleared each month (average monthly figure is 1,450) however 91 respondents thought the figure was much higher.

Question 7 Only 10 out of the 317 respondents guessed correctly the number of call-outs completed by the Graffiti team.

Question 8 asked respondents to rank Croydon compared with other London boroughs, again the majority thought Croydon's crime rate was much higher than it actually is.

Question 9 asked respondents if they felt safer after completing the quiz, only 98 out of 261 said yes.

Conclusions

Given the wide range of data sets that have been used, the views of the public and the impact of crime on individuals and local communities this matrix has been specifically designed to assist Safer Croydon Board members with the decision-making process to identify the strategic objectives for the new 2017/2020 Community Safety Strategy.

The matrix assesses each crime and anti-social behaviour type under 8 different categories as follows:

Categories	Definition
Volume	Total number of incidents for the period
Individual impact	The potential vulnerability of and risk and harm to individuals
Community Impact	The potential risk and harm to communities/groups
	The potential risk and harm to public places, retail and
Environmental impact	residential areas
Public confidence	Whether the public perceived the council and police to be dealing with the things that matter to them, high public confidence in the police and council would have a level of 0 (very low) or 1 (low)
Agency lead	The agency leading
Partnership Capacity	Current level of resources available to tackle the problem
Financial	Having sufficient financial resources in order to be able to operate efficiently and sufficiently well to tackle and reduce crime and ASB

Each of the crime and ASB categories above is scored in terms of impact and what level of impact there is for each particular crime and ASB type, the scoring key is shown in the table below.

Level of impact	Level of risk
5	Very high risk
4	High risk
3	Medium risk
2	Low risk
1	Very low risk

Levels 1, 2 and 3

Ordinary risk or low/medium risk of harm, sufficient resources and capacity available to tackle the issue/crime.

Levels 4 and 5

Increased potential risk of harm, high or very high risk of harm to individuals and places needing active involvement of more than one agency, low public confidence and potential for negative media reporting.

							iority	^		
Impact catagories		Individual Impact	Community Impact	Environmental Impact	Public Confidence	Total	Safer Croydon Partnership Priority	Police and Crime Plan Priority	Total	Grand total
Crime					-1 -4					
Violent crime	4	4				20	1		6	26
Assault with injury (non DV)	3	5	4	2	5 5	19	3 5	3 4	9	28
Violence with injury	5	5	5	2	5	22	5	5	10	32
Serious youth violence Gun crime	3	5	5	3	5	21	3	3		27
	4	5	5	3	5	22	5	5	6 10	32
Knife crime Domestic violence	5	5	3	2	5	20	5	5	10	30
	5	3	4	3	5	20	3	3		26
Common assault	3	5	3	2	5	18	3	4	6 8	=
Racist & religious crime		37	33	20	40	10	33	32	•	26
Total impact catagories level Acquisitive crime	32	31	33	20	40		33	32		
Residential burglary	4	3	4	2	5	18	2	3	5	23
Theft of motor vehicle	3	3	2	1	3	12	2	3	5	17
Theft from motor vehicle	2	3	2	1	3	11	2	3	5	16
Personal robbery	5	5	5	2	5	22	5	5	10	32
Total impact catagories level	14	14	13	6	16		11	14		
Anti-social behaviour										
Reported to the police										
Rowdy or inconsiderate behaviour	5	5	5	4	5	24	4	3	7	31
Begging vagrancy	4	3	5	5	3	20	4	2	6	26
Street drinking	3	3	4	3	4	17	4	2	6	23
Vehicle nuisance inappropriate use	4	3	5	5	2	19	5	5	10	29
Littering/drugs paraphernalia	2	2	4	5	3	16	4	2	6	22
Animal problems	2	3	2	2	3	12	1	1	2	14
Prostitution	2	2	2	2	3	11	1	1	2	13
Total impact catagories level		21	27	26	23		23	16		
Reported to the council										
Fly tipping	5	4	5	5	5	24	5	1	6	30
Harassment/abuse/assault	3	3	3	3	3	15	5	3	8	23
Noise						0	2	1	3	3
Graffiti	5	5	5	5	5	25	4	1	5	30
Total impact catagories level	13	12	13	13	13		16	6		

Based on all the data gathered for the 2016 Community Safety Strategic Assessment, feedback from public consultation, and input from all partner agencies the SCP's strategic priorities for 2017-2020 are:

- Reduce the overall crime rate in Croydon; focus on violent crime and domestic violence
- Improve the safety of children and young people
- Improve public confidence and community engagement
- Tackle anti-social behaviour and environmental crime
- Improve support and reduce vulnerability for all victims of crime.

In addition the SCP will prioritise child sexual exploitation, violence against women and girls, knife crime and gun crime. MOPAC has set out these priorities to ensure the police and local partners are focused properly on these most serious and harmful offences against vulnerable people across London.

Key strategic priorities

Reduce the overall crime rate in Croydon; focus on violent crime

- Tackling violence against women and girls (Domestic Abuse and Sexual Violence)
- Violent Crime; including violence on the streets and personal robbery
- Reduce Reoffending
- Burglary, particularly domestic burglary –
- MOPAC pan London priorities: child sexual exploitation, violence against women and girls, knife crime and gun crime.

Improve the Safety of children and young people

- Reduce Serious Youth Violence
- Reduce Robbery and Knife Crime
- Continue to tackle Gangs
- Provision of early intervention and prevention measures.

Tackle Anti-social behaviour and environmental crime; specifically

- Drug and Alcohol related antisocial behaviour and crime
- Rowdy and inconsiderate behaviour
- Vehicle nuisance
- Fly tipping
- Arson
- Street drinking and begging.

Improve public confidence and community engagement

- Give victims a greater voice
- Help vulnerable young people

- Encourage community groups to help themselves e.g. through Community Asset Based Approach, Pathfinders etc.
- Target activity to tackle the fear of crime in Croydon.

Improve support and reduce vulnerability for all victims of crime

- Closer working with the voluntary sector to support victims of hate crime (MOPAC funded project)
- Continue to support the Prevent Agenda
- Support young people who are victims of hate crime (MOPAC funded project).

Consultation on the draft Police and Crime Plan 2017-2021 runs for 12 weeks - from 1st December 2016 to 23rd February 2017. The proposed MOPAC priorities are set out below:

- Keeping children and young people safe.
- Tackling violence against women and girls.
- Standing together against extremism, hatred and intolerance.
- A better police service for London.
- A better criminal justice service for London.



Delivery framework

The delivery structure for the duration of this strategy is as follows:



SAFER CROYDON BOARD

The Safer Croydon Partnership Board meets five times a year and is responsible for all community safety matters across the borough. This group provides strategic leadership and makes decisions regarding resources, performance management and future developments. The Cabinet Member for Community Safety is the Chair of the Board. The key responsible authorities include, council, police, health, probation, and fire. Members of partner agencies are at a level senior enough to ensure decisions are made and resources are deployed. In addition the Safer Croydon Board has representation from the voluntary sector as well as local residents.

Youth Crime Prevention Board (YCPB) Reducing Serious Youth Violence is a clear priority for the YCPB. This is a complex issue with numerous causes and for this reason it requires a partnership approach to ensure preventative measures are put into place across all partner agencies.

Joint Agency Group (JAG) The JAG is a multi-agency problem solving group tackling anti social behaviour. Member agencies include, Police Neighbourhood Cluster Inspectors, Youth Offending Services, Youth Outreach, Substance Misuse Outreach Services (for individuals displaying anti-social behaviour linked to alcohol and/or drugs) Croydon Connected (multi-agency gang team) Noise Team, Council and Police ASB Team, Safer Transport Teams, Fire Service, UK Border Agency and Neighbourhood Watch.

Each problem location identified is dealt with by a dedicated team, responsible for pulling together short term action plans based on problem solving techniques. These are monitored

by the JAG and the Police Borough Tasking Group. On-going hot spot areas, for example the Town Centre, remain as core agenda items.

Drug and Alcohol Action Team (DAAT) The DAAT is responsible for the local delivery of the National Drugs Strategy and its activities include:

- education and prevention
- getting more people into drug treatment
- reducing drug related crime
- reducing supply
- empowering local communities to resist drug misuse.

Integrated Offender Management Group A multi-agency response to reduce re-offending; by targeting the top 40 most problematic offenders the IOM framework helps to address the problems behind an offender's behaviour by effective information sharing across a range of partner agencies and jointly providing the right intervention at the right time.

Croydon Connected Gangs Team Oversee the delivery of the Croydon Connected Gangs Strategy. This group has a weekly case management meeting and a stakeholder forum reporting into it.

Domestic Abuse and Sexual Violence Group (DASV) Chief Executive Group Champions leading their organisation, being active members of the DASV Strategic Group and reporting to the Chief Executive Group and the SCP.

Knife Crime Working Group This is a new group bringing together key stakeholders to tackle the recent increase in knife crime incidents. During the period (Dec 15 to Nov16) there was a 70.1% increase in knife crime offences in Croydon compared to a 9.3% increase in the MPS.

Town Centre Group – has been established to develop both strategic and operational plans to tackle crime and asb in the town centre, working closely with local businesses, schools colleges as well as pubs and clubs.

Reduce the overall crime rate in Croydon

Domestic Abuse and Sexual Violence (DASV)

Croydon's 2012 to 2015 Domestic Abuse and Sexual Violence Strategy identifies the national, regional and local policy context within which joint working to address domestic violence in Croydon will take place.

The strategy also identifies what we need to do to prevent domestic violence by raising awareness and challenging attitudes, beliefs and behaviour that tolerate and condone violence, provide victims of domestic violence with the support they need and protect victims by managing offenders/perpetrators to prevent further domestic violence and abuse.

Developing an integrated response to domestic abuse and sexual violence through coordinated action across all agencies. This is based on consistent and well informed policies, systems, resource sharing and leadership and will enable us to create an environment where domestic abuse and sexual violence in all its forms is not tolerated and is challenged.

	DOMESTIC VIOLENCE AND ABUSE - KEY ACTIONS			
•				
•				
•				
•				
•				

Violent Crime (non-domestic violence)

A violent crime is a crime where the offender uses, or threatens to use, violent force upon the victim. The police record violent crime as either 'violence against the person', 'most serious violence' or 'serious youth violence'. Overall, last year in Croydon, the total number of violent incidents saw a slight reduction.

Violent crime is a key concern with 4 of the top 5 crimes identified in the Strategic Assessment, linked to violence.

VIOLENT CRIME - KEY ACTIONS		
•		
•		
•		
•		
•		



Reduce reoffending

A high volume of crime is committed by offenders described as 'prolific or priority offenders'. Providing appropriate monitoring and supervision, and working together with offenders to tackle drug and alcohol abuse, improving their basic skills, tackling their offending behaviour and improving the chances of them getting a job has proven to help break the cycle of offending.

KEY ACTIONS - REDUCING RE-OFFENDING		
•		
•		
•		
•		
•		

Safety of children and young people

- Serious Youth Violence
- Robbery and Knife Crime
- Tackling Gang related activity and membership
- · Early intervention and prevention.

The numbers of young people coming to the attention of Croydon Youth Offending Services (YOS) remains at around 600 young people a year (670 in 2015/16). This is just 1.8% of the total 10 to 17 year old population. The average age is 16/17 but we have a small but significant number of 13/15 year olds involved in serious offending.

The crime types such as Serious Youth Violence (SYV) and knife crime overlap and can include the same offences under different headings. Crime types recorded as Serious Youth Violence count the number of victims (aged 1 to 19) rather than the number of offences and also includes offences where a weapon is used, or where the offender threatens to use a weapon.

Child sexual exploitation (CSE) is a hidden crime. Young people often trust their abuser and don't understand that they're being abused. They may depend on their abuser, or be too scared to tell anyone what's happening.

- Young people are particularly vulnerable to violence and robbery
- Young people aged 15 to 24 are more likely to be victims of crime and this matches the age range for offenders
- The incidence of violent offences against young people starts increasing from age 11, peaking between 18 and 21
- The borough has the largest 10 to 17 year population of the London boroughs at 37.411.
- Croydon has the highest number of youth victims in London

 Independent research identifies that much of the crime committed by and against young people is unreported and therefore unrecorded.

KEY ACTIONS - SERIOUS YOUTH VIOLENCE		
•		
•		
•		
•		
•		



Anti-social behaviour and environmental crime

These include those 'quality of life' measures that go a long way to indicate if an area looks and feels safe. They may not be crimes but the impact can be the same.

- Drug and Alcohol related antisocial behaviour and crime
- Rowdy and inconsiderate behaviour
- Street drinking and begging
- Vehicle nuisance
- Fly tipping
- Arson.

The strong links between drug misuse and acquisitive crime (e.g. shoplifting, burglary, vehicle crime and theft) are widely acknowledged. Heroin, crack and cocaine users are responsible for 50% of these crimes and around three quarters of crack and heroin users claim to be committing crime to feed their habit. Getting people into treatment quickly can have a significant impact on reducing drug related crime and anti-social behaviour.

Anti-social behaviour causes significant harm to individuals and communities; it can increase the fear of crime and impact on the quality of life for those affected. It also costs individuals, businesses and communities' money through higher insurance and security costs and fewer local amenities due to the high cost of graffiti removal and repairing damage caused by vandalism.

KEY ACTIONS ANTI SOCIAL BEHAVIOUR			
•			
•			
•			
•			
•			

Improving public confidence and community engagement

- Give victims a greater voice
- Help vulnerable people
- Public confidence in the services that tackle crime and anti-social behaviour although improving, must remain a priority.
- Investment in Croydon is key to improving the local area and this includes attracting businesses who will only come if the area is perceived to be safe.

Increasing awareness of the role and work undertaken by the police and council in tackling crime and ASB is perceived to be key to improving public confidence. This is particularly important with respect to Neighbourhood Policing and understanding the role of the local council. The key is to provide local communities with information to improve their understanding of what is being done locally to respond to their crime and ASB concerns. Recorded crime data is after all, affected by the public's confidence and enthusiasm to report crime.

Restorative Justice Approaches can help to reduce reoffending and improve victim satisfaction

An area will be perceived to be safe if it is clean, environmental issues are addressed quickly and street based behaviour such as drinking and begging is tackled all in a visible way.

KEY ACTIONS TO BUILD TRUST AND CONFIDENCE				
•				
•				
•				
•				
•				

Improve support and reduce vulnerability for all victims of crime

Text – to do

	KEY ACTIONS TO SUPPORT VICTIMS OF HATE CRIME
•	
•	
•	
•	
•	

Links with other strategies

Safety is an important consideration in many social policy initiatives; as such this strategy contributes and compliments other council and partner agency strategies and plans.

This is a crucial factor in the current financial climate where all partners are dealing with significant budget reductions. Furthermore, complex social issues, such as the causes of social exclusion demand the need for joined up long term solutions.

Set out below is an overview of the key links with other strategies; this list is not exhaustive

- Croydon's Community Strategy
- Croydon's Corporate Plan
- Domestic Abuse and Sexual Violence Action Plan
- Gangs Strategy
- Croydon Children and Young People's Plan
- Stronger Communities Strategy
- Equality Strategy
- MOPAC Police and Crime Plan
- Fire Strategy
- Croydon's Domestic Abuse and Sexual Violence strategy and multi-agency action plan
- Croydon's Youth Crime Strategy and multi-agency action plan.
- Croydon's Child Safeguarding Strategy
- Croydon's Adult Safeguarding Strategy.



This page is intentionally blank

For general release

REPORT TO:	SCRUTINY AND OVERVIEW COMMITTEE 7 MARCH 2017
AGENDA ITEM:	8
SUBJECT:	WORK PROGRAMME 2016-17
LEAD OFFICER:	Head of Democratic Services & Scrutiny
ORIGIN OF ITEM:	The Council's constitution requires the Scrutiny and

ORIGIN OF ITEM:	The Council's constitution requires the Scrutiny and Overview Committee to agree the scrutiny work programme for the municipal year.
PURPOSE:	To agree the scrutiny work programme for future meetings.

1. EXECUTIVE SUMMARY

The Scrutiny and Overview Committee has a constitutional responsibility to monitor the scrutiny programme each municipal year.

2. WORK PROGRAMME 2016-17

- **2.1** The Scrutiny Procedure Rules (extracted from the Constitution) state that:
- "6.01 ...the Scrutiny and Overview Committee shall be responsible for setting its own work programme and the initial work programme of its Sub-Committees.
- 6.02 A balanced work programme should be developed including pre- and post-decision scrutiny, monitoring and external scrutiny. As far as reasonably practicable, there should be wide consultation on the work programme with Councillors, Chief Officers, external agencies and the wider community prior to its consideration by the Scrutiny and Overview Committee."
- **2.2** An overview of the work programme for all scrutiny committees 2016-17 is attached as **Appendix 1**.

2 .3	The Scrutiny and Overview Committee work programme 2016-17 is attached
	as Appendix 2 .

3. RECOMMENDATIONS TO THE SCRUTINY AND OVERVIEW COMMITTEE

3.1 Members are asked to agree the Work Programme.

CONTACT OFFICER: James Haywood

Members' Services Manager Democratic Services & Scrutiny

020 8726 6000 x 63319

james.haywood@croydon.gov.uk

BACKGROUND DOCUMENTS: None

SCRUTINY WORK PROGRAMME 2016/17 - as at 1 March 2017

				JGRAWINE Z				
0001151111	28 June 16	6 Sept 16	_	vember 16	13 December 16			17 11 April 17
SCRUTINY OVERVIEW	QT:Leader &	QT: Finance		eisure and Sport	QT: Leader and C:	χ • QT: Econon	•	
COMMITTEE	СХ	and	Work program		(performance and	and Jobs	Communit	• Topics for
(SOC)	Work	Treasury	Gypsy and Tra	avellers	budget)	Surrey Street	Safety & Justice	2017/18
(300)	programme	Electoral	 Fairfield 		● Budget 2017/18 an	d • Work		Scrutiny
	Terms of	Registration			performance	programme	• Safer	of Out-
	reference	Diversity &			Cabinet responses	' "	Community	Sourced
	Mini Review NTE	Inclusion			Brick by Brick		Strategy 2017/20	Contracts
		Work			recommendations			
		programme			Work programme		• Work	
HEALTH AND	19 July 16	27 Sept 16	18 October 16	8 November 16	8 December 16	17 January 17	21 March 17	16 May 17
SOCIAL CARE	Work	· ·	CCG's Financial	Adult	CCG Financial	 QT: Families, 	• Adult	• Topics for 2017/18
SCRUTINY	programme	CCG	Savings Plan	Safeguarding –	Recovery Plan	Health &	Safeguarding	Priorities for
SUB-	Terms of	response	2016/17 and	care homes	l	Social Care	review	2017/18 CCG, CHS,
COMMITTEE	reference	to special	2017/18:	Mental Health	 CHS Financial Recovery Plan 	• GP	• SLAM	SLaM
(HSC)	HealthWatch	financial	Engagement	(CCG Provision	1	Performance	• HWBB	 Quality Accounts
	Co-option	measures	and	commissioning &	SWLondon	Learning	• Work	• JHOSCs
	• JHOSCs		Consultation	monitoring)	Sustainability	Disabilities	Programme	Healthwatch
			Foxley Lane Unit	Better Care Fund	& Transfermetien	Public Health	review	update
CHILDREN	CCG Priorities 14 June 16		Urgent Care ember 16	11 Octo	Transformation	6 December 16	7 February 17	14 March 17
AND YOUNG		- UASC	ember 16	- CSCB Annual Repo			- QT: Children,	
PEOPLE	Terms of			- Work programme	11	- Youth	Young People	- Council social care
SCRUTINY	reference		onse to Lord	TVOIR programmo		employability	& Learning	(children)
SUB-	Home schooling	care	oort re children in			- Responses to	- The Budget	- Transition from
COMMITTEE	Cabinet	- Exclusions n	nini review			recommends	- Sch standards	children's to adult
(CYP)	response to recs	- Work progra				on home	- Work	services
	re housing	Work progra				schooling	-	- Topics for 2017/18
	Work					- Work	Prograqmme	
STREETS,	22 June 16		ember 16	22 Nove		31 January 17	28 February 17	28 March 17
ENVIRONME	 Transport hubs 	l ·	egeneration and	- QT: Green and Cle		- Air quality	QT: Transport	- Traffic Accidents in
NT AND	and accessibility	Planning		- SWL Partnership a	nd Waste	in Croydon	Environment	Croydon
HOUSING	issues (including	- Brick by Brick	atrata au	Management			- Work	- "Stockholm Vision
SCRUTINY SUB-	at stations)	- Homelessness - Tenancy strate		- Work programme			programme	Zero" - Topics for 2017/18
COMMITTEE	- Work	1	••				- Veh crossover	- 10pics 10i 2017/16
(SHE)	programme	- Work programi	me				Cycling	
(3.12)	- TofŘ						strategy	
POLICING &	21 November 16						0	
LICENSING	 Information 							
OF THE	gathering							
NIGHT TIME	sessions							
ECONOMY								
(PLNTE)								



SCRUTINY AND OVERVIEW COMMITTEE WORK PROGRAMME 2016/17

	Meeting 1: 28 June 6.30pm, Council Chamber, Town Hall, Croydon							
Number	Item details and report authors	Lead Officer	Lines of Enquiry					
1	Terms of reference							
2	Question Time with the Leader of the Council and the Chief Executive							
3	Proposed mini-review on the policing and licensing of the night-time economy							
4	Scrutiny Work Programme 2016-17							

Meeting 2: 6 September, 6.30pm, Council Chamber, Town Hall, Croydon					
Number	mber Item details Lead officer(s) Lines of Enqu				
1	Question Time with the Cabinet Member for Finance and Treasury, Cllr Simon Hall				
2	Electoral Registration	Sarah Ireland/ Lea Goddard			
3	Diversity and Inclusion	Richard Simpson/Heather Daley			
4	Scrutiny Work Programme 2016/17	Stephen Rowan			

Meeting 3: 1 November, 6.30pm, Council Chamber, Town Hall, Croydon						
Number	Item details and report authors	Lead Officer	Lines of Enquiry			
1	Question Time with the Cabinet Member for Culture, Leisure and Sport, Cllr Timothy Godfrey					
2	Fairfield Halls – Update Executive Director for Place					
3	Gypsy and Traveller Welfare in Croydon Head of Democratic Services & Scrutiny cover report – Councillor Andrew Rendle main report		Mini review proposed and conducted by Councillor Andrew Rendle.			
4	Scrutiny Work Programmes 2016/17					

	Meeting 4: 13 December, 6.30pm, Council Chamber, Town Hall, Croydon						
Number	Item details and report authors	l pad ()tticer lines of English					
1	Question Time with the Leader of the Council and the Chief Executive (Performance and Budget)		Cabinet Member Question Time				
2	Pre-decision scrutiny: The Council Budget Richard Simpson, Assistant Chief Executive Corporate Resources and s151 Officer		To scrutinise the proposed 2016-17 Council Budget.				
3	Cabinet responses to recommendations on "Brick by Brick"		To receive and comment on Cabinet responses				
4	Scrutiny work programmes		To review and make any adjustments to the remaining work programme.				

Meeting 5: 10 January, 6.30pm, Council Chamber, Town Hall, Croydon						
Number	Item details and report authors	Lead Officer	Lines of Enquiry			
1	Question Time with Councillor Mark Watson, Cabinet Member for Economy and Jobs					
2	Development of Surrey Street					
3	Work Programme					

Meeting 6: 7 March, 6.30pm, Council Chamber						
Number	Item details and report authors	Lead Officer	Lines of Enquiry			
1	Question Time with Councillor Hamida Ali, Cabinet Member for Communities, Safety and Justice					
2	Safer Community Strategy 2017/20					

Meeting 7: 11 April, 6.30pm, Council Chamber						
Number	Item details and report authors	Lead Officer	Lines of Enquiry			
1	Scrutiny of Out-Sourced Contracts					
2	Scrutiny Topics for 2017-18					
3	Scrutiny Annual Report (draft) including a	Review of the 2016-17 work progr	ramme			

This page is intentionally blank